


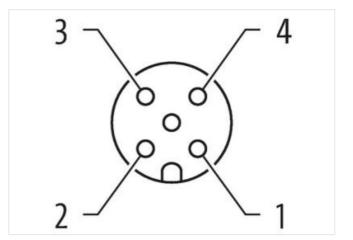
M12 male 0° / M12 female 0° A-cod.

PUR 4x0.34 bk UL/CSA+drag ch. 5.5m

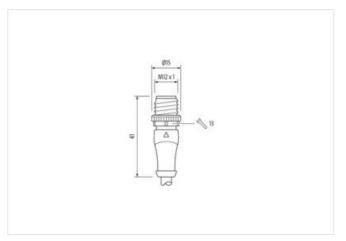
Male straight – female straight M12 – M12, 4-pole Art-No. 7005 - M12 Lite - (plastic hexagonal screw) on request Plastic housings with good resistance against chemicals and oils. The resistance to aggressive media should be individually tested for your application. Further details on request. Further cable lengths on request.

Link to Product





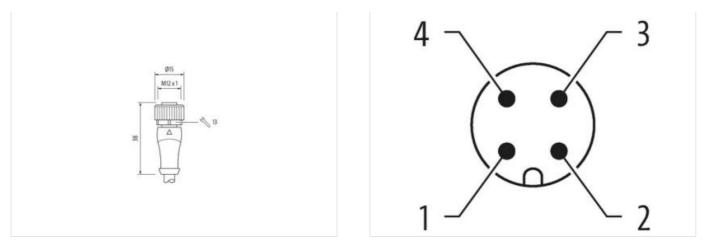




The information in this Product-PDF has been compiled with the utmost care. Liability for the correctness completeness and topicality of the information is restricted to gross negligence. Version: 2024-05-19

穆尔电子元器件(上海)有限公司 | 上海市普陀区绥德路628号C幢 | 20031 上海 | Fon +86 21 6284 7607 | Fax +86 21 6284 8526 | shop@murrelektronik.com.cn | shop.murrelektronik.com.cn





Product may differ from Image



5,5 m
0,6 Nm
inserted, screwed
M12
M12 x 1
10 mm
A
PUR
SW13
IP65, IP66K, IP67
0,6 Nm
inserted, screwed
M12
M12 x 1
10 mm
A
PUR
SW13
27279218
27279218
27279218
27060311
27060311
27060311
27060311
EC001855
85444290

The information in this Product-PDF has been compiled with the utmost care. Liability for the correctness completeness and topicality of the information is restricted to gross negligence. Version: 2024-05-19

穆尔电子元器件(上海)有限公司 | 上海市普陀区绥德路628号C幢 | 200331 上海 | Fon +86 21 6284 7607 | Fax +86 21 6284 8526 | shop@murrelektronik.com.cn | shop.murrelektronik.com.cn



Electrical data | Supply

Operating voltage AC max.	250 V
Operating voltage DC max.	250 V
Operating voltage AC (UL-listed)	30 V
Operating voltage DC (UL-listed)	30 V
Current operating per contact max.	4 A
Installation Connection	
Mounting set	M12 x 1
Device protection Electrical	
Additional condition protection degree	inserted, screwed
Pollution Degree	3
Rated surge voltage	2,5 kV
Material group (IEC 60664-1)	
Mechanical data Material data	
•	NE-lucia d
Coating locking	Nickeled
Coating of fitting	nickel plated
Locking material	Zinc die-casting
Material screw connection	Zinc die-casting
Mechanical data Mounting data	
Mounting method	inserted, screwed, Shaking protection
Environmental characteristics Climatic	
Operating temperature min.	-25 °C
Operating temperature max.	85 °C
Additional condition temperature range	depending on cable quality
Important installation notes	
Note on strain relief	Protect the connectors by suitable measures from mechanical loads, e.g. by the usage of cable ties.
Note on bending radius	Attention: Observe the permissible bending radii when laying cables, as the IP protection class can be endangered by excessive bending forces.
Note on bending radius Conformity	
Conformity	
Conformity	endangered by excessive bending forces.
Conformity Product standard Installation Cable	endangered by excessive bending forces. DIN EN 61076-2-101 (M12)
Conformity Product standard Installation Cable wire arrangement	endangered by excessive bending forces.
Conformity Product standard Installation Cable wire arrangement Cable identification	endangered by excessive bending forces. DIN EN 61076-2-101 (M12) brown, black, blue, white
Conformity Product standard Installation Cable wire arrangement Cable identification Cable Type	endangered by excessive bending forces. DIN EN 61076-2-101 (M12) brown, black, blue, white 634
Conformity Product standard Installation Cable wire arrangement Cable identification Cable Type Jacket Color	endangered by excessive bending forces. DIN EN 61076-2-101 (M12) brown, black, blue, white 634 3
Conformity Product standard Installation Cable wire arrangement Cable identification Cable Type Jacket Color Type of Certificate	endangered by excessive bending forces. DIN EN 61076-2-101 (M12) brown, black, blue, white 634 3 black
Conformity Product standard Installation Cable wire arrangement Cable identification Cable Type Jacket Color Type of Certificate Amount stranding	endangered by excessive bending forces. DIN EN 61076-2-101 (M12) brown, black, blue, white 634 3 black cURus
Conformity Product standard Installation Cable wire arrangement Cable identification Cable Type Jacket Color Type of Certificate Amount stranding Stranding	endangered by excessive bending forces. DIN EN 61076-2-101 (M12) brown, black, blue, white 634 3 black cURus 1
Conformity Product standard Installation Cable wire arrangement Cable identification Cable Type Jacket Color Type of Certificate Amount stranding Stranding wire arrangement	endangered by excessive bending forces. DIN EN 61076-2-101 (M12) brown, black, blue, white 634 3 black cURus 1 4 wires twisted
Conformity Product standard Installation Cable wire arrangement Cable identification Cable Type Jacket Color Type of Certificate Amount stranding Stranding wire arrangement Cable weigth	endangered by excessive bending forces. DIN EN 61076-2-101 (M12) brown, black, blue, white 634 3 black cURus 1 4 wires twisted brown, black, blue, white
Conformity Product standard Installation Cable wire arrangement Cable identification Cable Type Jacket Color Type of Certificate Amount stranding Stranding wire arrangement Cable weigth Material jacket	endangered by excessive bending forces. DIN EN 61076-2-101 (M12) brown, black, blue, white 634 3 black cURus 1 4 wires twisted brown, black, blue, white 36,3 g/m
Conformity Product standard Installation Cable wire arrangement Cable identification Cable Type Jacket Color Type of Certificate Amount stranding Stranding wire arrangement Cable weigth Material jacket Shore hardness jacket	endangered by excessive bending forces. DIN EN 61076-2-101 (M12) brown, black, blue, white 634 3 black cURus 1 4 wires twisted brown, black, blue, white 36,3 g/m PUR
Conformity Product standard Installation Cable wire arrangement Cable identification Cable Type Jacket Color Type of Certificate Amount stranding Stranding wire arrangement Cable weigth Material jacket Shore hardness jacket Freedom from ingredients (jacket)	endangered by excessive bending forces. DIN EN 61076-2-101 (M12) brown, black, blue, white 634 3 black cURus 1 4 wires twisted brown, black, blue, white 36,3 g/m PUR 90 ± 5 Shore A lead-free, cadmium-free, CFC-free, halogen-free, silicone-free
Conformity Product standard Installation Cable wire arrangement Cable identification Cable Type Jacket Color Type of Certificate Amount stranding Stranding wire arrangement Cable weigth Material jacket Shore hardness jacket Freedom from ingredients (jacket) Outer-diameter (jacket)	endangered by excessive bending forces. DIN EN 61076-2-101 (M12) brown, black, blue, white 634 3 black cURus 1 4 wires twisted brown, black, blue, white 36,3 g/m PUR 90 ± 5 Shore A
Conformity Product standard Installation Cable wire arrangement Cable identification Cable Type Jacket Color Type of Certificate Amount stranding Stranding wire arrangement Cable weigth Material jacket Shore hardness jacket Freedom from ingredients (jacket) Outer-diameter (jacket) Tolerance outer diameter (sheath)	endangered by excessive bending forces. DIN EN 61076-2-101 (M12) brown, black, blue, white 634 3 black cURus 1 4 wires twisted brown, black, blue, white 36,3 g/m PUR 90 ± 5 Shore A lead-free, cadmium-free, CFC-free, halogen-free, silicone-free 4,5 mm
Conformity Product standard Installation Cable wire arrangement Cable identification Cable identification Cable Type Jacket Color Type of Certificate Amount stranding Stranding wire arrangement Cable weigth Material jacket Shore hardness jacket Freedom from ingredients (jacket) Outer-diameter (jacket) Tolerance outer diameter (sheath) Material wire insulation	endangered by excessive bending forces. DIN EN 61076-2-101 (M12) brown, black, blue, white 634 3 black cURus 1 4 wires twisted brown, black, blue, white 36,3 g/m PUR 90 ± 5 Shore A lead-free, cadmium-free, CFC-free, halogen-free, silicone-free 4,5 mm ± 5 %
Conformity Product standard Installation Cable wire arrangement Cable identification Cable identification Cable Type Jacket Color Type of Certificate Amount stranding Stranding wire arrangement Cable weigth Material jacket Shore hardness jacket Freedom from ingredients (jacket) Outer-diameter (jacket) Tolerance outer diameter (sheath) Material wire insulation Amount wires	endangered by excessive bending forces. DIN EN 61076-2-101 (M12) brown, black, blue, white 634 3 black cURus 1 4 wires twisted brown, black, blue, white 36,3 g/m PUR 90 ± 5 Shore A lead-free, cadmium-free, CFC-free, halogen-free, silicone-free 4,5 mm ± 5 % PP 4
Conformity Product standard Installation Cable wire arrangement Cable identification Cable identification Cable Type Jacket Color Type of Certificate Amount stranding Stranding wire arrangement Cable weigth Material jacket Shore hardness jacket Freedom from ingredients (jacket) Outer-diameter (jacket) Tolerance outer diameter (sheath) Material wire insulation Amount wires Outer diameter insulation	endangered by excessive bending forces. DIN EN 61076-2-101 (M12) brown, black, blue, white 634 3 black cURus 1 4 wires twisted brown, black, blue, white 36,3 g/m PUR 90 ± 5 Shore A lead-free, cadmium-free, CFC-free, halogen-free, silicone-free 4,5 mm ± 5 % PP
Product standard	endangered by excessive bending forces. DIN EN 61076-2-101 (M12) brown, black, blue, white 634 3 black cURus 1 4 wires twisted brown, black, blue, white 36,3 g/m PUR 90 ± 5 Shore A lead-free, cadmium-free, CFC-free, halogen-free, silicone-free 4,5 mm ± 5 % PP 4 1,25 mm

The information in this Product-PDF has been compiled with the utmost care. Liability for the correctness completeness and topicality of the information is restricted to gross negligence. Version: 2024-05-19

穆尔电子元器件(上海)有限公司 | 上海市普陀区绥德路628号C幢 | 200331 上海 | Fon +86 21 6284 7607 | Fax +86 21 6284 8526 | shop@murrelektronik.com.cn | shop.murrelektronik.com.cn



Amount strands (wire)	42
Diameter of single wires	0,1 mm
Conductor crosssection (wire)	0,34 mm ²
Material conductor wire	Stranded copper wire, bare
Conductor type (wire)	strand class 6
Nominal voltage AC max.	300 V
Current load capacity (standard)	to DIN VDE 0298-4
Current load capacity min. wire	4,8 A
Electrical resistance line constant wire	57 Ω/km @ 20 °C
AC withstand voltage (wire - wire)	2,5 kV @ 60 s
Power frequency withstand voltage (wire - jacket)	2,5 kV @ 60 s
Min. operating temperature (static)	-40 °C
Max. operating temperature (fixed)	80 °C / 90 °C @ 10000 h Operation
Operating temperature min. (dynamic)	-25 °C
Operating temperature max. (dynamic)	80 °C / 90 °C @ 10000 h Operation
UV resistance	DIN EN ISO 4892-2 A
Flame resistance	UL 1581 § 1090 IEC 60332-2-2 UL 1581 § 1100 FT2
chemical resistance	Good, application-related testing
Gasoline resistance	Good, application-related testing
Oil resistance	Good, application-related testing DIN EN 60811-404
Bending radius (fixed)	5 x Outer diameter
Bending radius (dynamic)	10 x Outer diameter
No. of bending cycles (C-track)	10 Mio. @ 25 °C
Traversing distance (C-track)	10 m @ 25 °C horizontal
Travel speed (C-track)	3 m/s @ 25 °C
No. of torsion cycles	2 Mio.
Torsion stress	± 180 °/m
Torsion speed	35 cycles/min

The information in this Product-PDF has been compiled with the utmost care. Liability for the correctness completeness and topicality of the information is restricted to gross negligence. Version: 2024-05-19

穆尔电子元器件(上海)有限公司 | 上海市普陀区绥德路628号C幢 | 200331 上海 | Fon +86 21 6284 7607 | Fax +86 21 6284 8526 | shop@murrelektronik.com.cn | shop.murrelektronik.com.cn